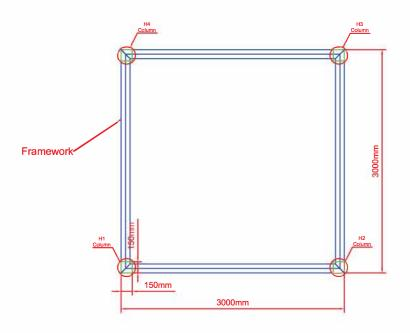


Lege	n	d
descr	i	be

1. Color to be determined;

Project r	name:	Sheet Name: Column layout plan	Technical signature:
Drawing s	cale:	Drawing No:	Customer signature:
		PM-01	

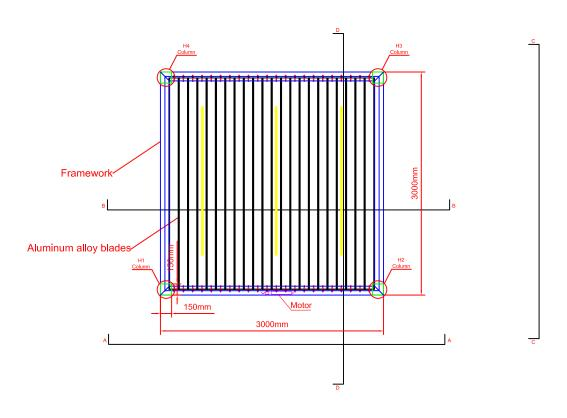




	L	е	g	e	n	d
d	е	s	С	r	i	be

Project name:	Sheet Name: Frame layout plan	Technical signature:
Drawing scale:	Drawing No:	Customer signature:
	PM-02	



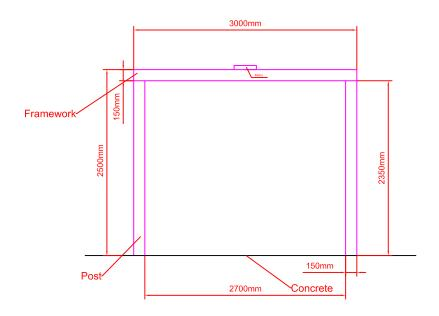


Lege	en	d
desc	r i	be

1.Color to be determined;

Project name:	Sheet Name: Louver Layout Plan	Technical signature:
Drawing scale:	Drawing No: PM-03	Customer signature:



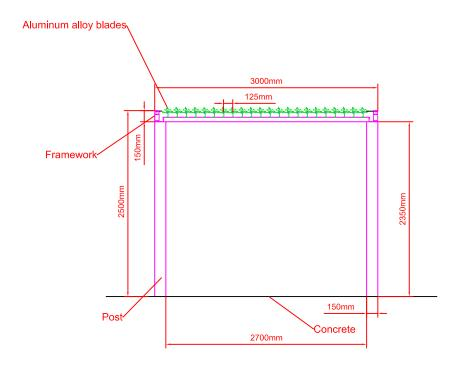


Lege	nd
descr	ibe

1. Color to be determined;

Project name:	Sheet Name: A-A Cutaway view	Technical signature:
Drawing scale:	Drawing No:	Customer signature:
	PM-04	



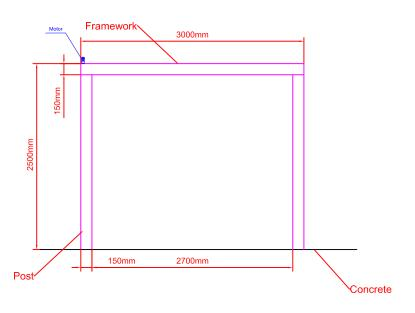


Lege	nd
descr	ibe

1. Color to be determined;

Project name:	Sheet Name: B-B Cutaway view	Technical signature:
Drawing scale:	Drawing No:	Customer signature:
	PM-05	



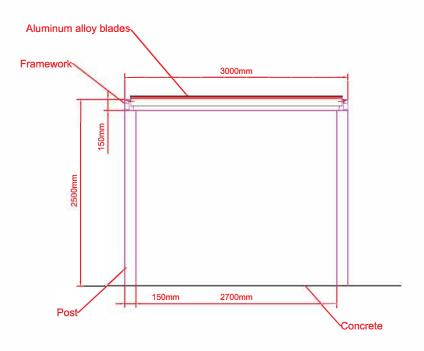


Lege	n	d
descr	i	be

1 Color to be determined;

Project name:	Sheet Name: C-C Cutaway view	Technical signature:
Drawing scale:	Drawing No:	Customer signature:
	PM-06	





Lege	n	d
descr	i	be

76	Project name:	Sheet Name: D-D Cutaway view	Technical signature:
	Drawing scale:	Drawing No: PM-07	Customer signature: